BAR STOCK MANIFOLD







I.T.E. is an Italian company established in 1998 from the merge between 2 companies, one specialized in trading and one in machining activities, both operating in the Oil & Gas field since 1980. I.T.E. is one of the largest Italian and European manufacturers of valves and fittings for the installation of industrial instruments, mainly in O&G and Energy sectors, with a huge production of: **Needle Valves**, **Instrument Manifolds**, **Ball Valves**, **Pots & Siphons**, **Compression Fittings**, **Check Valves**, **Forged Globe Neelde Valves**, **Adapters/Fittings**, **Fire Sensors**, **Sampling Systems**, **Protection Boxes**.

I.T.E. is specialized also on tailor-made solutions, on request complete packages can be provided to meet customer's needs.

I.T.E. is a flexible and customer oriented company, the manufacturing plant is equipped with different CNC machines, automatic welding machines and an automatic warehouse with different semi-finished standard products, this structure allows us to be reliable partner with a fast response to the customer needs.

I.T.E. products are 100% engineered, manufactured, assembled and tested in Italy, all the products have the traceability system so that we are able to provide the best assistance to customers also specially during maintenance activities providing the right product/component.



3 | INTRODUCTION I.T.E. s.r.l.



CONTENTS

FEATURES	PAGE 06
BONNET FEATURES	PAGE 07
CONNECTIONS	PAGE 08
BLOCK & BLEED MANIFOLD	PAGE 10
DOUBLE BLOCK & BLEED MANIFOLDS	PAGE 12
REMOTE MOUNTED MANIFOLDS	PAGE 14
DIRECT MOUNT MANIFOLDS	PAGE 21
DIFFERENTIAL PRESSURE GAUGE MANIFOLDS	PAGE 29
ACCESSORIES	PAGE 33



FEATURES

Across years of experience in instrumentation sector and increasing its know-how, today I.T.E. is able to offer a wide range of manifold and accessories for several application and sector. All products shown on this catalogue are available with integral compression ends (performance system improved, safety factors, size and weight reduction). R&D dept. is constantly committed to refining and improving the quality of the products.

STANDARD FEATURES

PTFE and GRAPHOIL packing avaible for all valve types.

Bore size 4mm.

Wetted parts according to **NACE MR.0175/MR.0103** as standard.

Shell test and seat leakage test are performed according to **API 598** and **ASME B16.34** (1.5 of max rating pressure).

Certificate 3.1 certificate according to EN 10 204 on valve body material.

Valves and manifold are not supplied with plugs unless specified

SPECIAL FEATURES

Bore size 10mm on request

O-Ring packing

Oxygen service PTFE packing cleaned and degreased

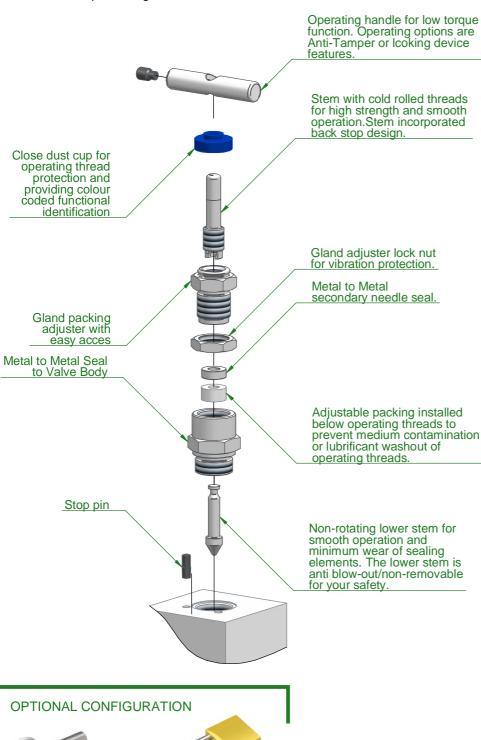
MATERIAL

MATERIAL GROUP	I.T.E. DESIGNATION	ASTM	UNS	AVAILABILITY ON STOCK
Stailess Steel	316/316L	316/316L	S31600	YES
Stalless Steel	6Mo		N08367	ON REQUEST
Familia Otainlasa Otaal	Duplex	F51	S31803	YES
Ferritic Stainless Steel	Superduplex	F55	S32750	YES
Carban Stool	LF2	LF2		ON REQUEST
Carbon Steel	A105	A105		ON REQUEST
	Alloy 400		N04400	YES
Allas	Alloy C276		N10276	ON REQUEST
Alloy	Alloy 625		N06625	ON REQUEST
	Alloy 825		N08825	ON REQUEST
Titanium	Ti Gr.2		R50400	ON REQUEST



6 | FEATURES I.T.E. s.r.l.

Bonnet is specifically designed for operation with any fluid up to 10.000 PSI rating. Complete with standard PTFE gland packing and self centering non rotational tip, it guarantees total sealing efficiency during service operations. In addition to standard version, I.T.E. provides variants with locking system or anti-tamper configuration.

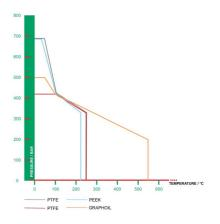


BONNET FEATURES

SPECIFICATION

- ■Maximum standard pressure up to 6.000 psig (414 barg).
- ■Maximum optional pressure up to 10.000 psig (689barg).
- ■Temperature range -54°C to +530°C.
- PTFE standard gland packing (Graphoil optional).
- ■Max. temperature PTFE 260°C.
- ■Max. temperature Graphoil 530°C.
- ■Low operating torque.
- Packing below threads to prevent lubricant washout.

PRESSURE - TEMPERATURE



COLOR CODED DUST CAP







Locking Plate Anti-Tamper Head Anti-Tamper Head with padlock

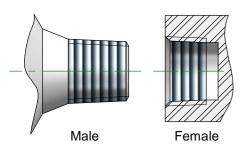


Vent Equalise

CONNECTIONS

I.T.E. manifactures a lot of different connections and combinations. Below are some of the most used. If you don't find your option please contact us.

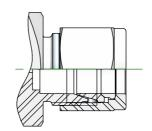
TAPERED PIPE THREADS



NPT threads acc. to. ASME B 1.20.1

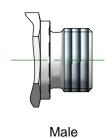
BSPT threads acc. to. ISO 7/1

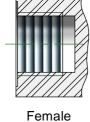
TWIN FERRULE TUBE FITTINGS



The direct pipe connection is available in both metric and inch sizes.
All components are made by I.T.E. s.r.l.

PARALLEL PIPE THREADS (1) (2)

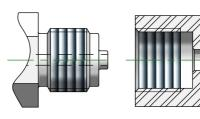




BSPP threads acc. to. ISO 228-1 ISO 1179-1

Metric threads acc. to. ISO 261

PARALLEL PIPE THREADS - GAUGE CONN. (1)

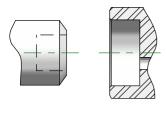


Male Female

G Threads acc. to. ISO 228-1 EN 837-1

Metric threads acc. to. ISO 261

WELD ENDS



Male ⊢emale

Butt weld (male) acc. to. ASME B16.9

Socket Weld (female) acc. to. ASME B16.11

NOTE

- (1) Cylindrical connection for fittings hydraulic or gas applications. The seal between male and female is made by metal to metal contact between two parallel surfaces.
- (2) Pressure connection for use with pressure gauges. The end can be fixed or rotatable according to the needs of use. The seal is carried out by means of a flat gasket placed at the bottom of the female thread.

Size from 1/8" to 1" Metric size: M20 x 1.5

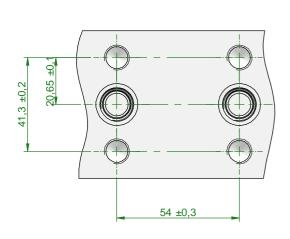


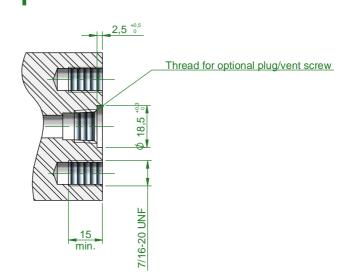
8 | CONNECTIONS I.T.E. s.r.l.

Flange connections according to IEC 61518 they are standard for direct mount manifolds with machined grooves for PTFE seal rings. Flanged outlets are positioned on 54mm centres. (56/57mm options are available).

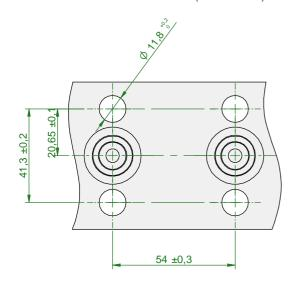
CONNECTIONS

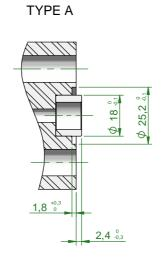
INLET MANIFOLD (IEC 61518)

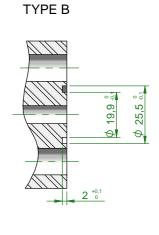


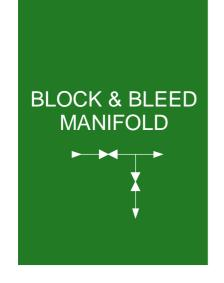


MANIFOLD TO TRANSMITTER (IEC 61518)



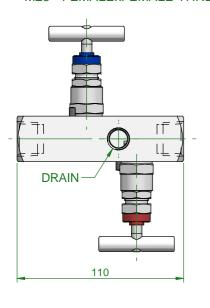


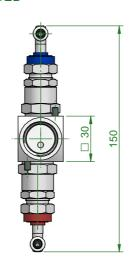




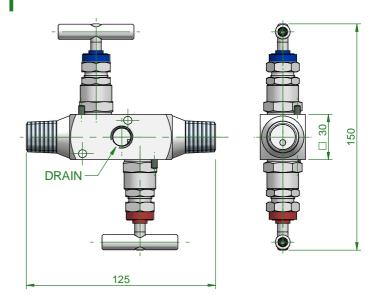
Bar stock Block & Bleed Manifolds are designed for mounting Pressure Gauges, Pressure Transmitters and Pressure Switches. The manifolds work with any fluid up to 10.000 PSI rating. Complete with standard PTFE gland packing and self centering non rotational tip, it guarantees total sealing efficiency during service operations. Standard vent connection is 1/4" NPT-F. I.T.E. manifolds are available with a lot of options. We are showing on this page just the standard types.

M23 - FEMALExFEMALE THREADED

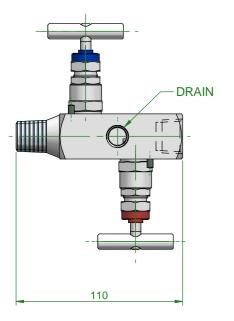


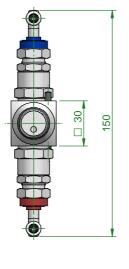


M245 - MALEXMALE THREADED

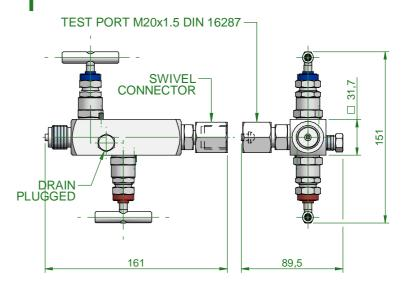


M24 - MALExFEMALE THREADED





M265 - MALEXFEMALE THREADED WITH TEST PORT



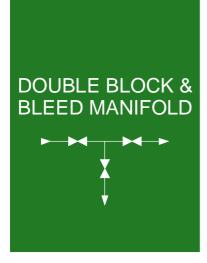


10 | BLOCK & BLEED MANIFOLD I.T.E. s.r.l.

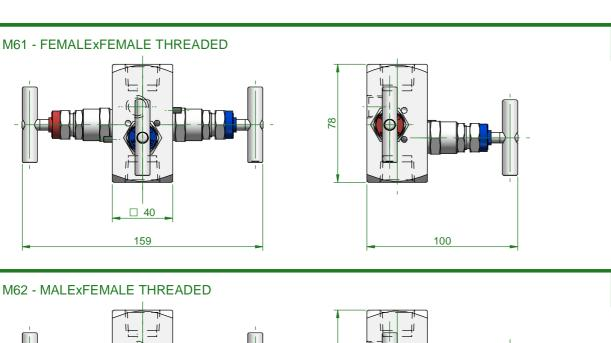
BLOCK & BLEED MANIFOLD - HOW TO ORDER

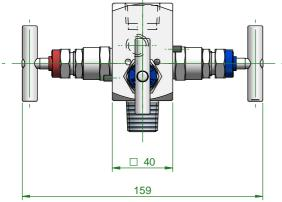
		М	2	3	-	0	6	S	Т	8	N	8	N	4	
MOD	FI														
	Block & Bleed Manifo	old I/O	F/F Thre	eaded	180°										
	Block & Bleed Manifo														
M245	Block & Bleed Manifo	old I/O	M/M Thi	eaded	l 180°										
RATI	NG														
06	Series 6.000 PSI														
10	Series 10.000 PSI														
MAT	ERIAL														
S	Aisi 316L	F	Alloy 4	00											
Α	A105	G	Alloy C												
D	Duplex F51	Н	6 Mo/F												
E	Super Duplex F55	- 1	Alloy 6	25											
PACI															
T	PTFE														
G	Graphoil														
IN	4 / 4 !!	40	0/4"												
4	1/4"	12	3/4"	1 5											
6 8	3/8" 1/2"	20	M20 x	1,5											
THRE															
N	NPT	K	BSPT I	R/RC (I	SO 7)										
В	Butt w eld	I.	BSPP (79)									
S	Socket Weld	R				-1) - Ga	auge co	onnecti	on						
М	Metric (similar EN 83					.,									
OUT	(Same as "IN" star)												
4	1/4"	12	3/4"												
6	3/8"	20	M20 x	1,5											
8	1/2"														
THRE	EAD (Same as "IN"	stand	dard)												
N	NPT	K	BSPT I	R/RC (I	SO 7)										
В	Butt Weld	I	BSPP (
S	Socket Weld	R	BSPP (GAS (E	EN 837	-1) - Ga	auge co	onnecti	on						
М	Metric (similar EN 83	7-)													
DRAI															
	/														
4	1/4" NPT														
D	1/2" NPT														
OPTI															
D	/			KΤ	Dadla	ck for a	II T. bo	honna	.+		ті		TEAR	itama	or.
B C	All components 316l Special testing	-		KT K1		ck for 19			ı		TI TD		TE Ant Anti-ta		ti .
L	Lox cleaning			K2		ck for E					TE		LISE A		ner
K	Padlock for all anti ta	ımner l	nonnet	K3		ck for V		OL.			TT		ti-tamp		•
T	Mounted plug drain	mihei (NO	aulu	JA TOL V	LIVI				11	All All	u-tamp	CI DUIII	iot

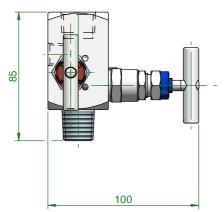




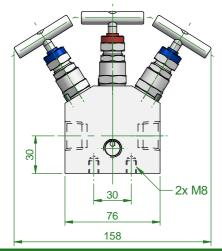
Bar stock Double Block & Bleed Manifolds are designed for mounting Pressure Gauges, Pressure Transmitters and Pressure Switches. The manifolds work with any fluid up to 10.000 PSI rating. Complete with standard PTFE gland packing and self centering non rotational tip, it guarantees total sealing efficiency during service operations. Standard vent connection is 1/4" NPT-F. I.T.E. manifolds are available with a lot of options. We are showing on this page just the standard types.

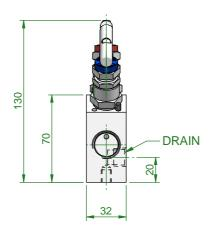






M63 - FEMALExFEMALE THREADED



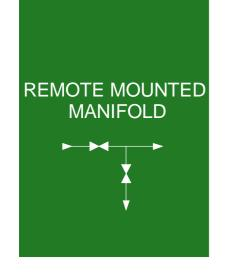




DOUBLE BLOCK & BLEED MANIFOLD - HOW TO ORDER

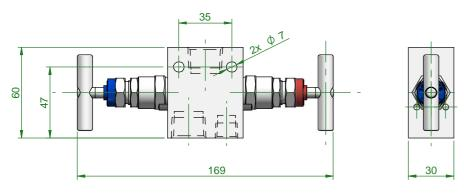
		M	6	1	-	0	6	S	Т	8	N	8	N	4	
MOD	El														
	Double Block & Bleed	d Man	ifold I/O	F/F Th	r. 180°										
	Double Block & Bleed														
M63	Double Block & Bleed	d Man	ifold I/O	F/F Th	r. 180°										
RATI															
06	Series 6.000 PSI														
10 NA A T	Series 10.000 PSI														
WAI S	ERIAL Aisi 316L	F	Alloy 4	00											
A	A105	G	Alloy 4												
D	Duplex F51	Н	6 Mo/F												
E	Super Duplex F55	ï	Alloy 6												
PACI			-, -												
Т	PTFE														
G	Graphoil														
IN															
4	1/4"	12	3/4"												
6	3/8"	20	M20 x	1,5											
8	1/2"														
THRE		IZ.	DODE	D/DC (I	CO 7\										
N B	NPT	K	BSPT I			·O/									
S	Butt w eld Socket Weld	I R			SO 117	9) 1) - Ga		onnooti	on						
M	Metric (similar EN 83)		DOFF (3A3 (L	-14037-	1) - Ga	uge co	Jililecti	OH						
	(Same as "IN" star		1)												
4	1/4"	12	3/4"												
6	3/8"	20	M20 x	1,5											
8	1/2"														
THRE	EAD (Same as "IN"	stan													
Ν	NPT	K	BSPT I												
В	Butt Weld	1			SO 117										
S	Socket Weld	R	BSPP (GAS (E	EN 837-	1) - Ga	uge co	onnecti	on						
M	Metric (similar EN 83	7-1)													
DRAI	N /														
4	/ 1/4" NPT														
8	1/4 NPT														
OPTI															
J. 11	/														
В	All components 316L	_		KT	Padloc	k for al	T-baı	bonne	t		TI	ISOLA	TE Ant	i-tampe	er
С	Special testing			K1		k for IS					TD		Anti-ta		
L	Lox cleaning			K2	Padloc	k for E0	QUALI	SE			TE		LISE A		per
K	Padlock for all anti ta	mper	bonnet	K3	Padloc	k for V	ENT				TT		iti-tamp		
Т	Mounted plug drain														



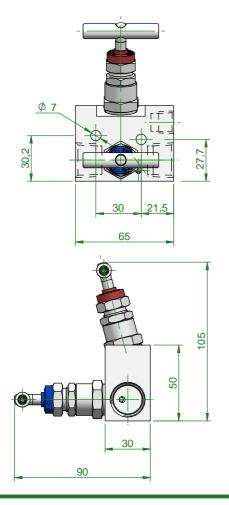


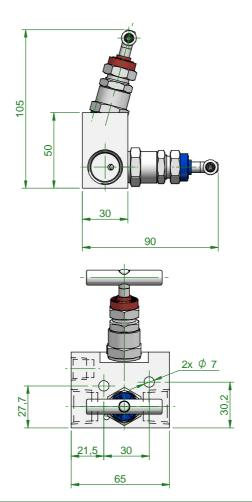
Bar stock Remote Mounted Manifolds are designed for mounting Pressure Gauges, Pressure Transmitters and Pressure Switches. The manifolds work with any fluid up to 10.000 PSI rating. Complete with standard PTFE gland packing and self centering non rotational tip, it guarantees total sealing efficiency during service operations. Standard vent connection is 1/4" NPT-F. I.T.E. manifolds are available with a lot of options. We are showing on this page just the standard types.

M20 - FEMALExFEMALE THREADED



M21/M21D - FEMALExFEMALE THREADED







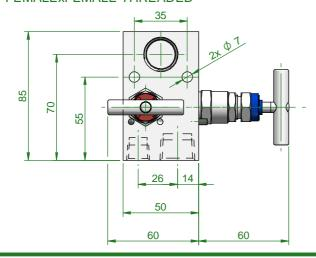
REMOTE MANIFOLD 2 VALVES WWW.ITE-SRL.COM | 14

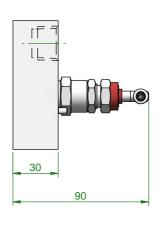
Bar stock Remote Mounted Manifolds are designed for mounting Pressure Gauges, Pressure Transmitters and Pressure Switches. The manifolds work with any fluid up to 10.000 PSI rating. Complete with standard PTFE gland packing and self centering non rotational tip, it guarantees total sealing efficiency during service operations. Standard vent connection is 1/4" NPT-F. I.T.E. manifolds are available with a lot of options. We are showing on this page just the standard types.



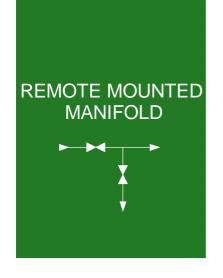
M211/M211D - FEMALExFEMALE THREADED 20,3 2x Φ 7 <u>2x</u> Φ 7

M213 - FEMALExFEMALE THREADED



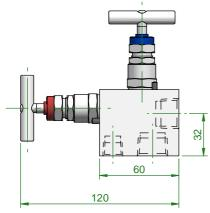


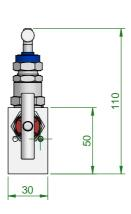
REMOTE MANIFOLD 2 VALVES WWW.ITE-SRL.COM | 15



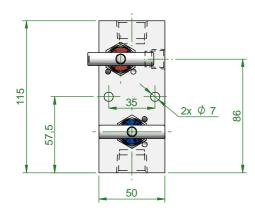
Bar stock Remote Mounted Manifolds are designed for mounting Pressure Gauges, Pressure Transmitters and Pressure Switches. The manifolds work with any fluid up to 10.000 PSI rating. Complete with standard PTFE gland packing and self centering non rotational tip, it guarantees total sealing efficiency during service operations. Standard vent connection is 1/4" NPT-F. I.T.E. manifolds are available with a lot of options. We are showing on this page just the standard types.

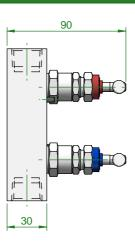
M22 - FEMALExFEMALE THREADED



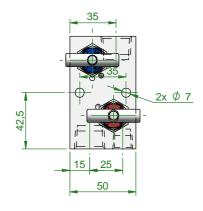


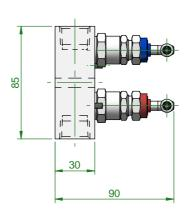
M25 - FEMALExFEMALE THREADED





M252 - FEMALExFEMALE THREADED





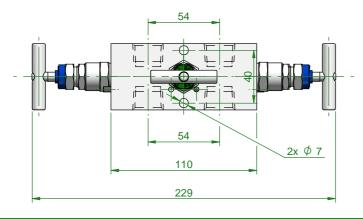
REMOTE MANIFOLD 2 VALVES WWW.ITE-SRL.COM | 16

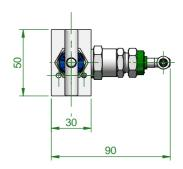
REMOTE MOUNTED MANIFOLD

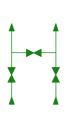
Bar stock Remote Mounted Manifolds are designed for mounting Pressure Gauges, Pressure Transmitters and Pressure Switches. The manifolds work with any fluid up to 10.000 PSI rating. Complete with standard PTFE gland packing and self centering non rotational tip, it guarantees total sealing efficiency during service operations. Standard vent connection is 1/4" NPT-F. I.T.E. manifolds are available with a lot of options.

We are showing on this page just the standard types.

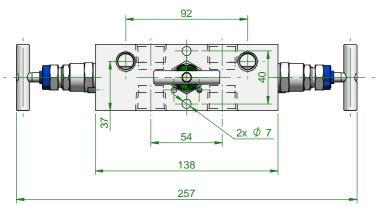
M30 - FEMALExFEMALE THREADED

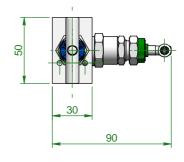


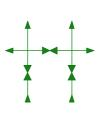




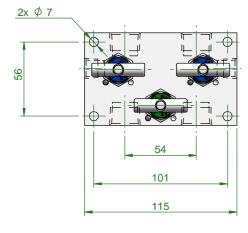
M31 - FEMALExFEMALE THREADED

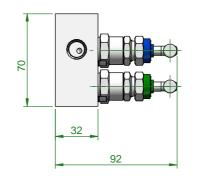


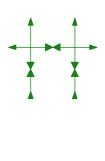




M37 - FEMALExFEMALE THREADED





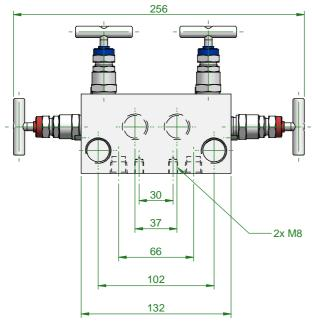


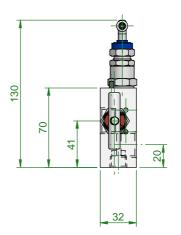
REMOTE MANIFOLD 3 VALVES WWW.ITE-SRL.COM | 17

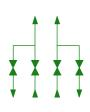
REMOTE MOUNTED MANIFOLD

Bar stock Remote Mounted Manifolds are designed for mounting Pressure Gauges, Pressure Transmitters and Pressure Switches. The manifolds work with any fluid up to 10.000 PSI rating. Complete with standard PTFE gland packing and self centering non rotational tip, it guarantees total sealing efficiency during service operations. Standard vent connection is 1/4" NPT-F. I.T.E. manifolds are available with a lot of options. We are showing on this page just the standard types.

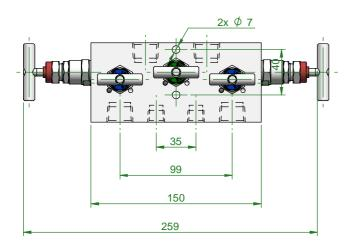
M44 - FEMALExFEMALE THREADED

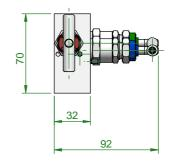


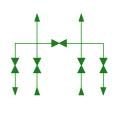




M51 - FEMALExFEMALE THREADED







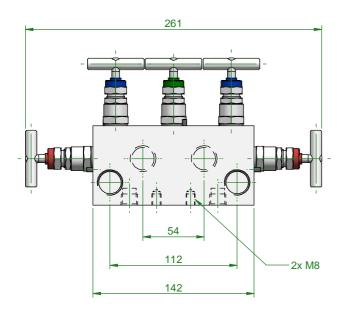
REMOTE MANIFOLD 4/5 VALVES WWW.ITE-SRL.COM | 18

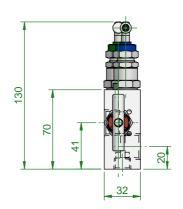
REMOTE MOUNTED MANIFOLD

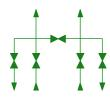
Bar stock Remote Mounted Manifolds are designed for mounting Pressure Gauges, Pressure Transmitters and Pressure Switches. The manifolds work with any fluid up to 10.000 PSI rating. Complete with standard PTFE gland packing and self centering non rotational tip, it guarantees total sealing efficiency during service operations. Standard vent connection is 1/4" NPT-F. I.T.E. manifolds are available with a lot of options.

We are showing on this page just the standard types.

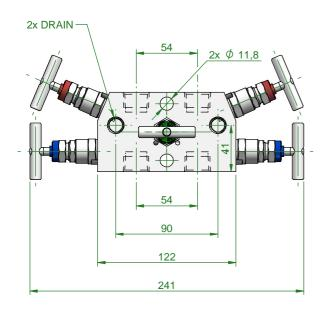
M54 - FEMALExFEMALE THREADED

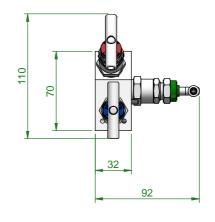


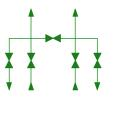




M546 - FEMALExFEMALE THREADED







REMOTE MANIFOLD 5 VALVES WWW.ITE-SRL.COM | 19

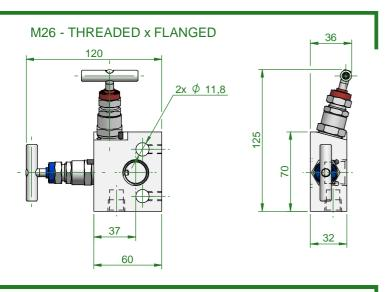
REMOTE MOUNTED MANIFOLD - HOW TO ORDER

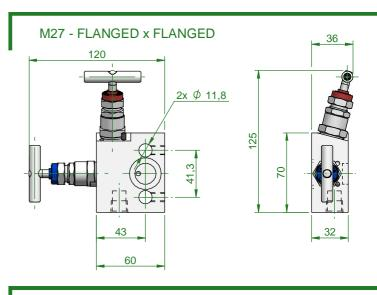
		М	6	1	-	0	6	S	Т	8	N	8	N	4	
MOD	F1														
MOD M20	Remote manifold 2 vI	v 50v	30 l/⊜ 1	80°											
	Remote manifold 3 vI														
M51	Remote manifold 5 vI				drain										
RATI	NG														
06	Series 6.000 PSI														
10	Series 10.000 PSI														
	ERIAL														
S	Aisi 316L	F	Alloy 4												
A	A105	G	Alloy (
D E	Duplex F51	H	6 Mo/F												
PAC	Super Duplex F55	1	Alloy 6) 2 .0											
T	PTFE														
Ġ	Graphoil														
IN															
4	1/4"	12	3/4"												
6	3/8"	20	M20 x	1,5											
8	1/2"														
THRE															
N	NPT	K	BSPT	•	,										
В	Butt w eld	ı			SO 117										
S	Socket Weld	R	BSPP	GAS (E	EN 837	·1) - Ga	uge co	onnecti	on						
M	Metric (similar EN 837		n.												
4	(Same as "IN" star	12	3/4 "												
6	3/8"	20	3/4 M20 x	15											
8	1/2"	20	IVIZUX	1,5											
	EAD (Same as "IN"	stan	dard)												
N	NPT	K	BSPT	R/RC (I	SO 7)										
В	Butt Weld	1			SO 117	' 9)									
S	Socket Weld	R	BSPP	GAS (E	EN 837	·1) - Ga	uge co	onnecti	on						
M	Metric (similar EN 83	7-1)													
DRAI	N														
	/ 4 / 411 N IDST														
4	1/4" NPT														
8 ODT	1/2" NPT														
OPTI															
В	/ All components 316L			KT	Padlo	ck for a	ll T _{-bar}	honno	ŧ		TI		TE Ant	i_tampo	ır
С	Special testing	•		K1		ck for IS					TD		Anti-ta		'
L	Lox cleaning			K2		ck for E					TE		LISE A		ner
K	Padlock for all anti ta	mper	bonnet	K3		ck for V		-			П		ti-tamp		
T	Mounted plug drain					J. V						,			

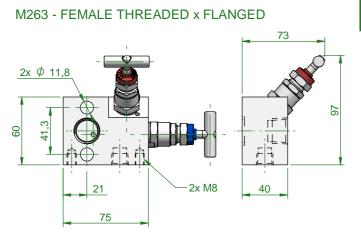


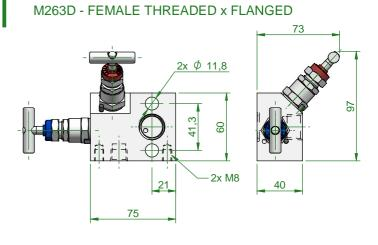
Direct Mount Manifolds are designed for direct mounting to Pressure and Differential Pressure Transmitters – either Transmitters with standard flange connection in accordance with DIN EN 61518 / IEC 61518 Transmitters. Complete with standard PTFE gland packing and self centering non rotational tip, it guarantees total sealing efficiency during service operations. Standard vent connection is 1/4" NPT-F. I.T.E. manifolds are available with a lot of options. We are showing on this page just the standard types.

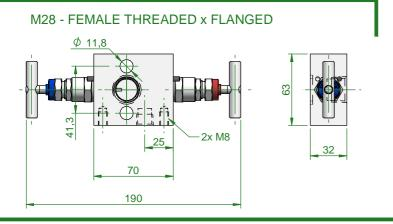


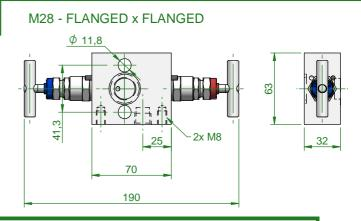




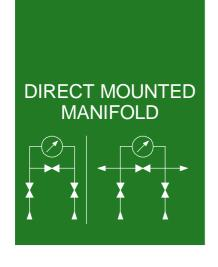


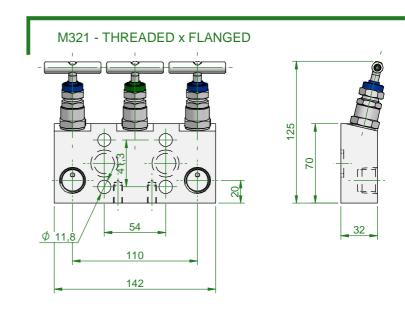


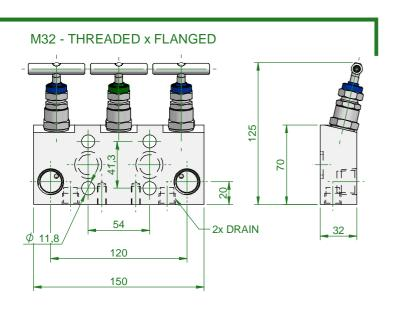


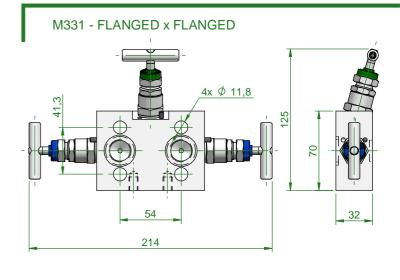


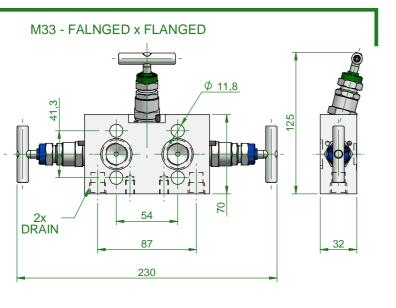
DIRECT MANIFOLD 2 VALVES WWW.ITE-SRL.COM | 21

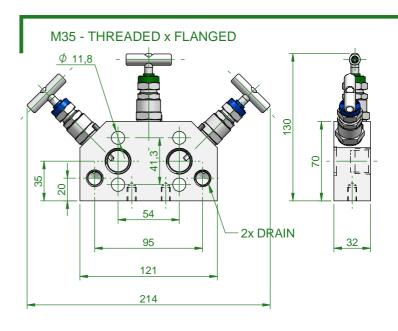








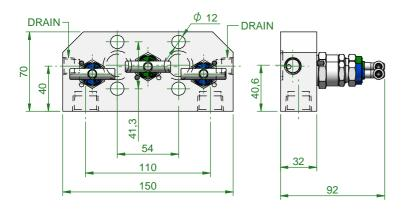


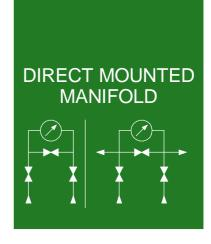


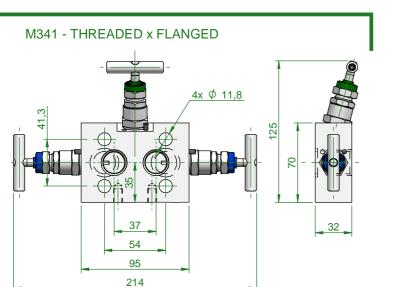


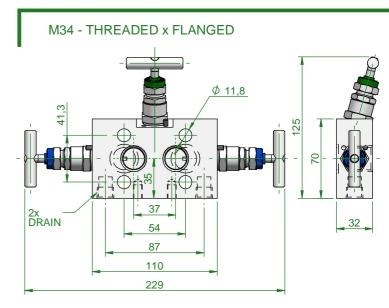
22 | DIRECT MANIFOLD 3 VALVES I.T.E. s.r.l.

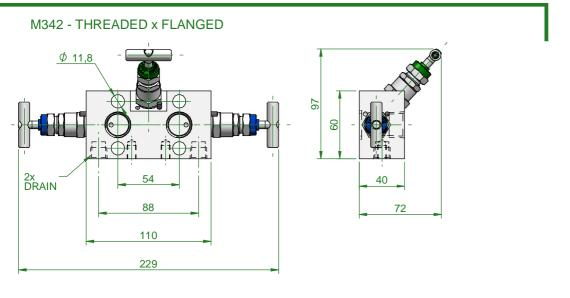
M371 - THREADED x FLANGED









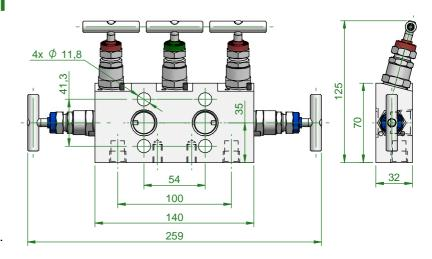


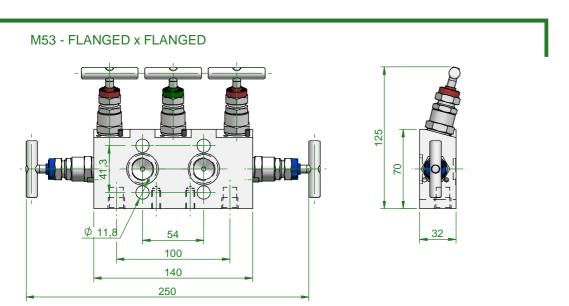
DIRECT MANIFOLD 3 VALVES WWW.ITE-SRL.COM | 23

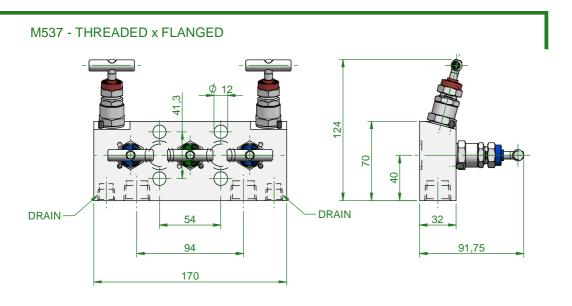


DIRECT MOUNTED MANIFOLD

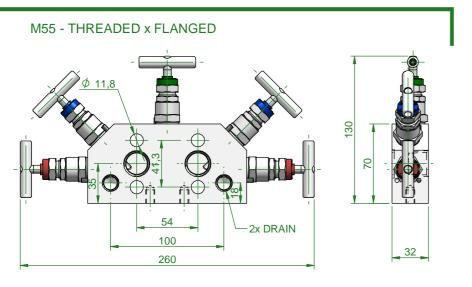
M52 - THREADED x FLANGED

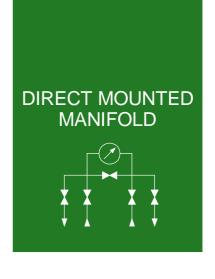




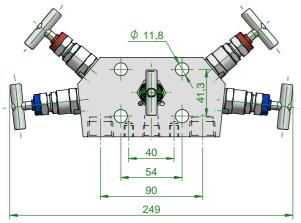


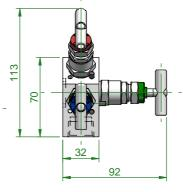


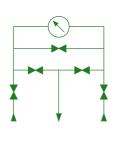




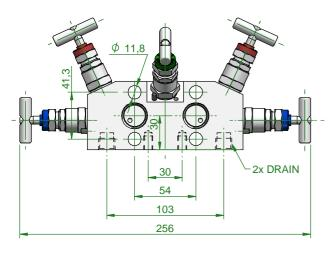
M5212 - THREADED x FLANGED

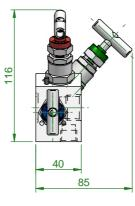






M5212 - THREADED x FLANGED



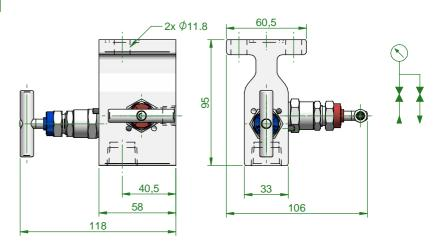


DIRECT MANIFOLD 5 VALVES WWW.ITE-SRL.COM | 25

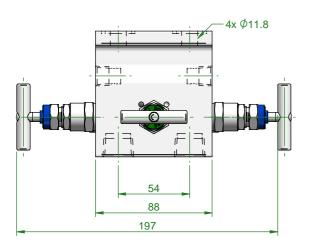


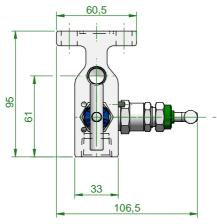
DIRECT MOUNTED MANIFOLD "T"/"H" BAR STOCK PRFOILE

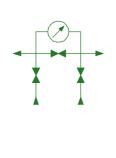
M222 - THREADED x FLANGED



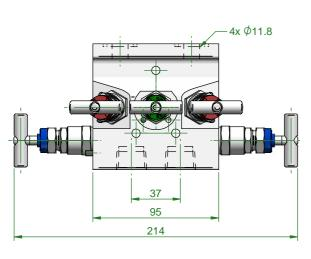
M391 - THREADED x FLANGED

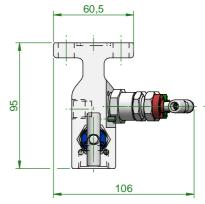


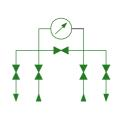




M551 - THREADED x FLANGED









M220 - FLANGED x FLANGED

4x Φ11.8

54

4x
7/16" UNF

60,5

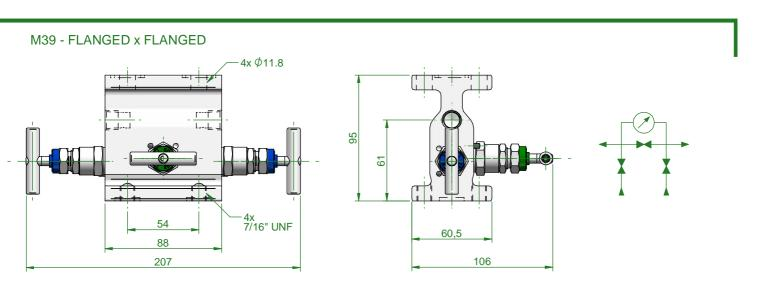
DIRECT MOUNTED

MANIFOLD

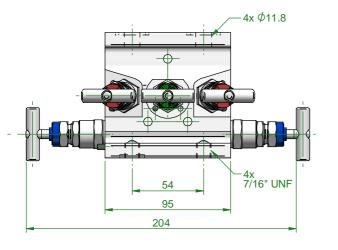
"T"/"H"

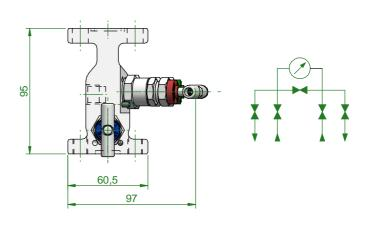
BAR STOCK

PRFOILE




M5212 - THREADED x FLANGED







DIRECT MOUNTED MANIFOLD - HOW TO ORDER

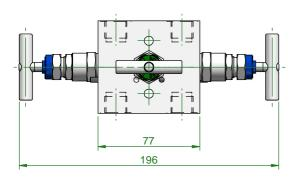


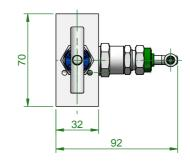


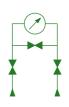
Differential pressure gauge Manifolds have a center to center distance 37 up to 54mm (as per customer's request). The manifolds works with any fluid up to 10.000 PSI rating. Complete with standard PTFE gland packing and self centering non rotational tip, gives the user assurance of total in service sealing security. Standard vent connection is 1/4" NPT-F I.T.E. manifolds are available with a lot of options. We are showing on this page just the standard types.

DIFFERENTIAL PRESSURE GAUGE MANIFOLD

3050/3054 - THREADED x THREADED







STANDARD INLET



1/2" NPT threads acc. to. ASME B 1 20 1



G 3/8 threads acc. to.



G 1/2 - M20x1.5 threads acc. to. EN 837-1 (Adapter)



1/2" NPT threads acc. to. ASME B 1.20.1 (Adapter)



G 1/2 - M20x1.5 threads acc. to. EN 837-1 (Adapter)



Tube fitting (Adapter)



1/2 - M20x1.5 eads acc. to. I 837-1 vivel Adapter)

STANDARD OUTLET



1/2 - M20x1.5 eads acc. to. I 837-1 wivel Adapter)



1/2" NPT threads acc. to. ASME B 1.20.1 (3 pieces swivel adapter)



1/2" NPT threads acc. to. ASME B 1.20.1 (3 pieces swivel adapter)



G 1/2 - M20x1.5 threads acc. to. EN 837-1 (3 pieces swivel adapter)



D.P.G. MANIFOLD 3 VALVES WWW.ITE-SRL.COM | 29

DIFFERENTIAL PRESSURE GAUGE MANIFOLD

Differential pressure gauge Manifolds have a center to center distance 37 up to 54mm (as per customer's request). The manifolds works with any fluid up to 10.000 PSI rating. Complete with standard PTFE gland packing and self centering non rotational tip, gives the user assurance of total in service sealing security. Standard vent connection is 1/4" NPT-F I.T.E. manifolds are available with a lot of options. We are showing on this page just the standard types.

3637/3650/3654 - THREADED x THREADED 130 49 2x DRAIN 120 32 STANDARD INLET STANDARD OUTLET 1/2 - M20x1.5 eads acc. to. I 837-1 1/2" NPT threads acc. to. ASME B 1.20.1 vivel Adapter) 1/2" NPT threads acc. to. ASME B 1.20.1 threads acc. to ∩O 228-1 (3 pieces swivel adapter) G 1/2 - M20x1.5 threads acc. to. EN 837-1 1/2" NPT threads acc. to. ASME B 1.20.1 (Adapter) (3 pieces swivel adapter) 1/2" NPT threads acc. to. ASME B 1.20.1 G 1/2 - M20x1.5 threads acc. to. EN 837-1 (Adapter) G 1/2 - M20x1.5 threads acc. to. EN 837-1 (Adapter) IN/OUT CENTER TO CENTER DISTANCE 3637 = 37 mm 3650 = 50 mmTube fitting (Adapter) 1/2 - M20x1.5 eads acc. to. I 837-1



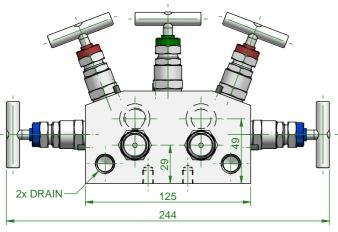
vivel Adapter)

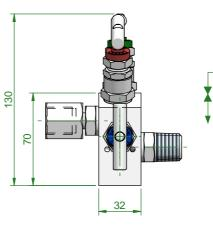
30 | D.P.G. MANIFOLD 3 VALVES I.T.E. s.r.l.

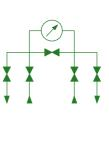
Differential pressure gauge Manifolds have a center to center distance 37 up to 54mm (as per customer's request). The manifolds works with any fluid up to 10.000 PSI rating. Complete with standard PTFE gland packing and self centering non rotational tip, gives the user assurance of total in service sealing security. Standard vent connection is 1/4" NPT-F I.T.E. manifolds are available with a lot of options. We are showing on this page just the standard types.

DIFFERENTIAL PRESSURE GAUGE MANIFOLD

5637/5650/5654 - THREADED x THREADED







STANDARD INLET



1/2" NPT threads acc. to. ASME B 1.20.1



G 3/8 threads acc. to. GO 228-1



G 1/2 - M20x1.5 threads acc. to. EN 837-1



1/2" NPT threads acc. to. ASME B 1.20.1 (Adapter)



G 1/2 - M20x1.5 threads acc. to. EN 837-1 (Adapter)



Tube fitting (Adapter)



1/2 - M20x1 5 eads acc. to. 1837-1 vivel Adapter)

STANDARD OUTLET



1/2 - M20x1.5 eads acc. to. 1837-1 vivel Adapter)



1/2" NPT threads acc. to ASME B 1.20.1 (3 pieces swivel adapter)



1/2" NPT threads acc. to. ASME B 1.20.1 (3 pieces swivel adapter)



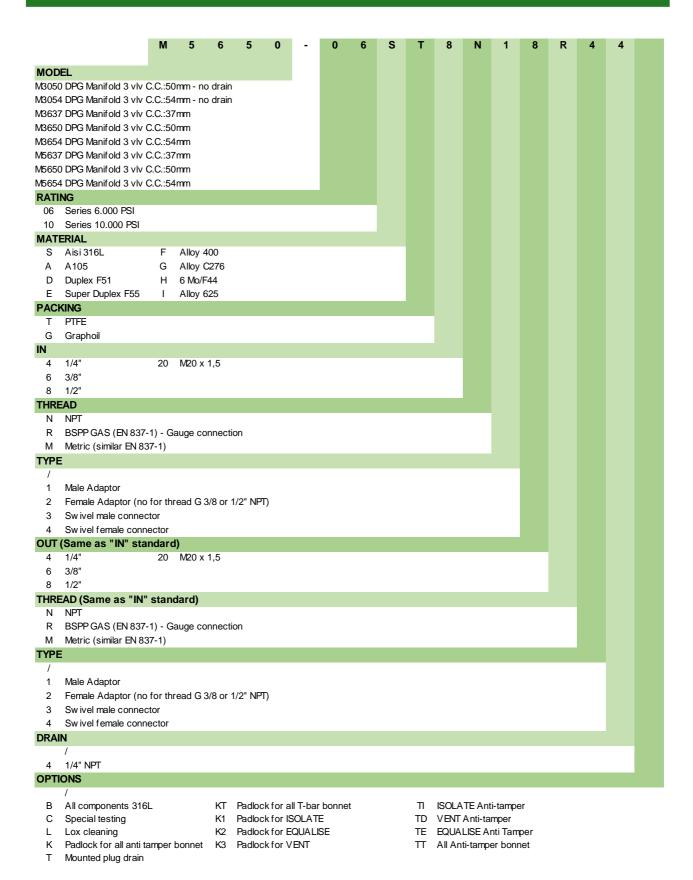
G 1/2 - M20x1 5 threads acc. to. EN 837-1 (3 pieces swivel adapter)

IN/OUT CENTER TO CENTER DISTANCE 5637 = 37 mm 5650 = 50 mm

5654 = 54 mm

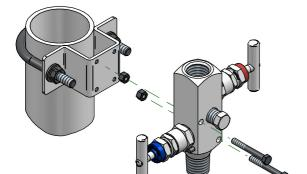
WWW.ITE-SRL.COM | 31 D.P.G. MANIFOLD 5 VALVES

DIFFERENTIAL PRESSURE GAUGE MANIFOLD HOW TO ORDER

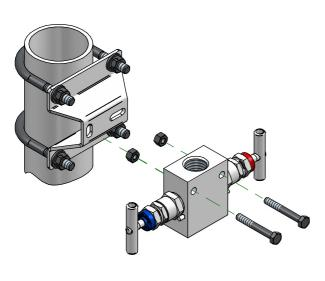


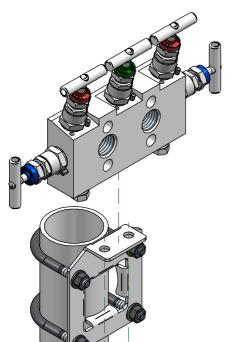


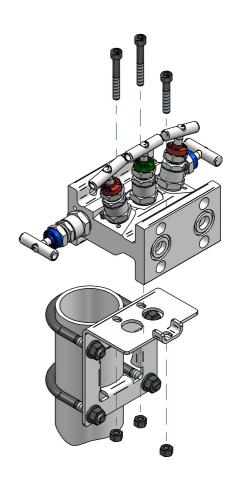
SMD - MOUNTING BRACKET



ACCESSORIES



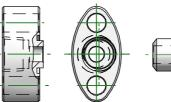


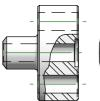


I.T.E. has a wide range of complementary accessories suitable for instrumentation, brackets included. All I.T.E. brackets can be installed both in horizontal and vertical position. Some standard configuration are shown on this page. If required, I.T.E. can provide the complete installation as complementary activity of a package. Do not hesitate to contact us for more information on it.

ACCESSORIES

OVAL FLANGE





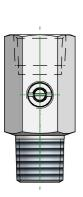


I.T.E. has a wide range of complementary accessories suitable for instrumentation, oval flanges included. Some standard configuration are shown on this page. If required, I.T.E. can provide the complete installation as complementary activity of a package. Do not hesitate to contact us for more information on it.

GAUGE SNUBBER

HOW TO ORDER





		G	S	-	0	6	S	4	
MOD	EL								
GS	Gauge snubbers								
RATI	NG								
06	Serie 6000								
10	Serie 10000								
MATI	ERIAL								
S	Aisi 316L	F	Monel	400					
Α	A105	G	C276	Hastello	ру				
D	F51	Н	6 Mo/F	- 44					
Ε	F55	1	Incone	el 625					
CON	NECTIONS								
4	1/4"	12	3/4"						
6	3/8"	20	M20x1	1,5					
8	1/2"								
THRE	EAD								
Ν	NPT	I	BSPP	GAS (SO 117	9)			
K	BSPT R/RC (ISO 7)	R	BSPP	GAS (E	N 837-	·1) - Ga	auge co	nnecti	ıc

Attention - Above guideline shows all possible product configuration. Tailor-made solutions must be evaluated and approved by ITE technical dept before accepting

Metric (similar EN 837-1)

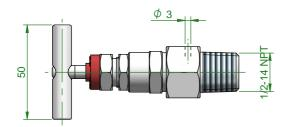
VBP / VBPT - VENT VALVE



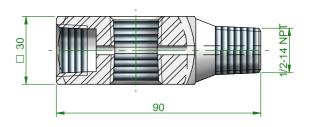


ACCESSORIES

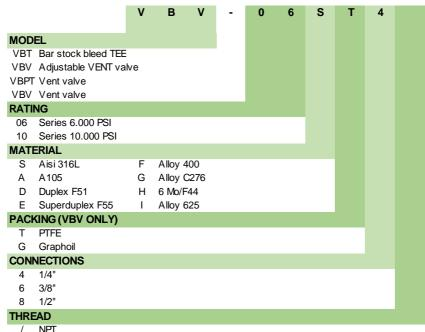
VBV - ADJUSTABLE VENT VALVE



VBT - BAR STOCK BLEED TEE



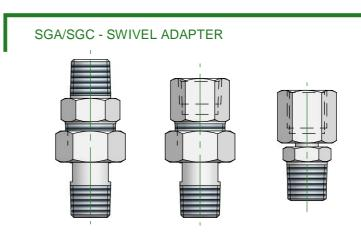
HOW TO ORDER



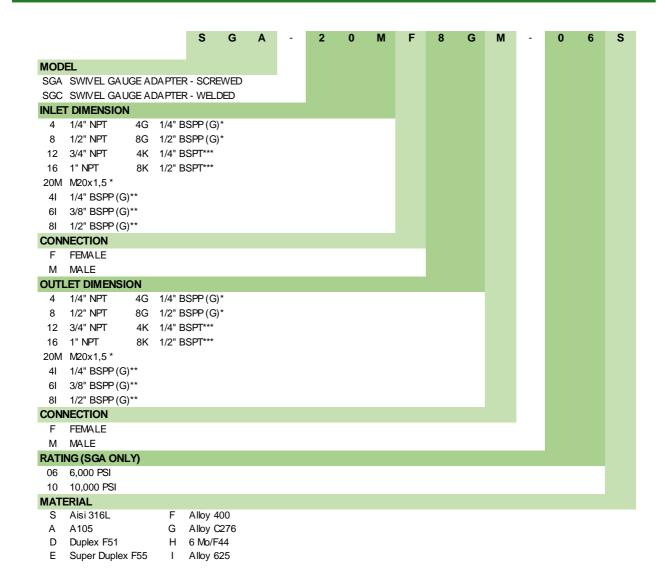
- / NPT
- K BSPT R/RC (ISO 7)
- I BSPP GAS (ISO 1179)
- R BSPP GAS (EN 837-1) Gauge connection



ACCESSORIES



HOW TO ORDER



* EN 837-1 DESIGN

** ISO 1179 DESIGN ("MA" ONLY)

*** ISO 7/1



GA - GAUGE ADAPTERS EN 837-1

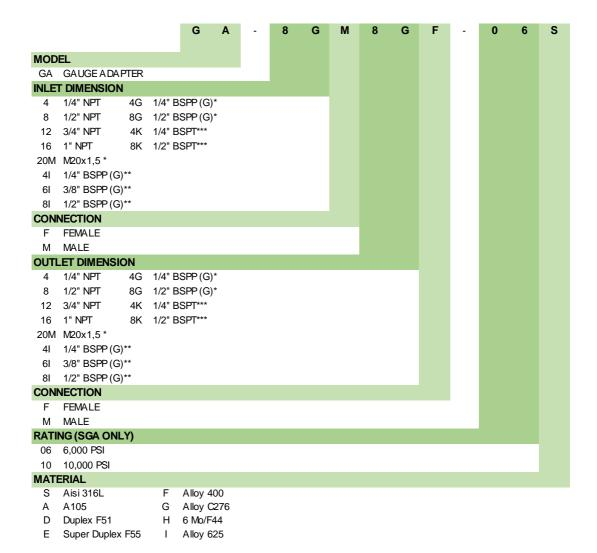






ACCESSORIES

HOW TO ORDER



* EN 837-1 DESIGN

** ISO 1179 DESIGN ("MA" ONLY)

*** ISO 7/1



AUTHORIZED DISTRIBUTOR:



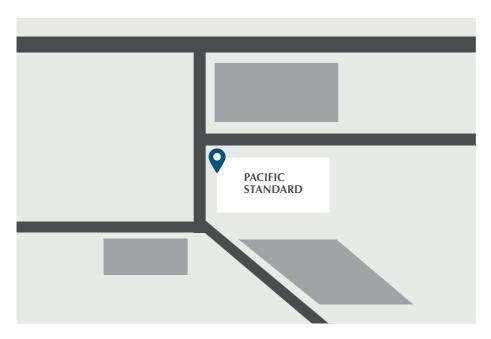
Q 2 BENOI CRESCENT SINGAPORE 629969

+65-6681 9285

+65-6261 9013

SALES@PACIFICSTANDARD.COM.SG

▶ WWW.PACIFICSTANDARD.COM.SG



ACCESSORIES



HOW TO ORDER

		8	Р	Н	-	0	6	S
CON	NECTIONS							
2	1/8" 8	1/2"						
4	1/4" 12	2 3/4"						
6	3/8" 16	3 1"						
MOD	EL							
PH	HEX MALE PLUG							
RATI	NG							
06	Series 6.000 PSI							
10	Series 10.000 PS	I						
MAT	ERIAL							
S	Aisi 316L	F	Alloy 400)				
Α	A105	G	Alloy C2	76				
D	Duplex F51	Н	6 Mo/F44	1				
Е	Super Duplex F55	5 I	Alloy 62	5				
THRE	EAD							

- / NPT
- K BSPT R/RC (ISO 7)
- I BSPP GAS (ISO 1179)
- R BSPP GAS (EN 837-1) Gauge connection

